REV LETTER: E PAGE NO: 1 OF 1 PART NUMBER:

Polymer PTC Devices

R-line resettable fuses

Shanghai Wayon Thermo/Electro Materials Co.,Ltd.4th Floor, No.201, New Jinqiao Road, Shanghai 201206,ChinaTel: 86-21- 5032016158995165Fax: 86-21-50320266E-mail: market@way-on.comHttp://www.way-on.com

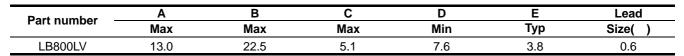


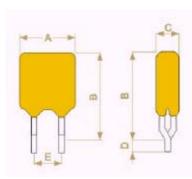
LB800LV

Features

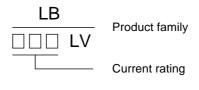
- □ Radial leaded devices
- Designed for use in line voltage applications, permitting maximum voltages of up to 265 VAC
- Protecting against both overcurrent and overtemperature faults on the primary side of power supplies and transformers
- $\hfill \Box \quad \mbox{Available in lead-free version}$
- □ Recognition: UL、CSA、TUV is pending

Product Dimensions (mm)





Marking system



* Lead materials: Tin-plate metal wire.



* Lead-free devices are available,

the right logo is lead-free mark of wayon.

Electrical Characteristics

Part number	I _H I _T		T _{trip}		V _{max} interrupt	I _{max}	R _{min}	R _{max}
	(A)	(A)	Current(A)	Time(S)	(V)	(A)	()	()
LB800LV	0.80	1.80	4.00	40.0	265	10.0	0.3	0.7

 $I_{\text{H}}\text{=}\text{Hold}$ current: maximum current at which the device will not trip at 25 $\,$ still air.

 I_T =Trip current: minimum current at which the device will always trip at 25 still air.

T_{trip}=Maximum time to trip(s) at assigned current.

V_{max}=Maximum voltage device can withstand without damage at rated current.

 I_{max} =Maximum fault current device can withstand without damage at rated voltage.

R_{min}=Minimum device resistance at 25 prior to tripping.

 R_{max} =Maximum device resistance at 25 prior to tripping.

Thermal Derating Chart-I_H(A)

Part number	Maximum ambient operating temperatures()									
	-40	-20	0	25	40	50	60	70	85	
LB800LV	1.40	1.20	1.00	0.80	0.64	0.56	0.48	0.40	0.28	

Package Information

Bulk: 1000pcs per bag; Tape & Reel: 3000pcs per reel.