REV LETTER: E PAGE NO: 1 OF 1 PART NUMBER:

# Polymer PTC Devices

R-line resettable fuses

#### Shanghai Wayon Thermo/Electro Materials Co.,Ltd.

4th Floor, No.201, New Jinqiao Road, Shanghai 201206,China Tel: 86-21-50320161 58995165 Fax: 86-21-50320266

E-mail: <a href="market@way-on.com">market@way-on.com</a>
<a href="market@way-on.com">Http://www.way-on.com</a>




## **Features**

LP33-800

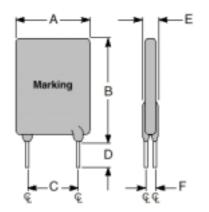
- □ Radial leaded devices
- □ Rated voltage up to 33V to meet broader applications
- ☐ Cured, flame retardant epoxy polymer insulating material meets UL94 V-0 requirements
- □ Agency Recognition: UL、CSA、TUV



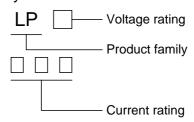


## **Product Dimensions (mm)**

Part number	Α	В	С	D	E	F	Le	ead
	Max.	Max.	Тур.	Min.	Max.	Тур.	Style	Size( )
LP33-800	21.6	31.9	10.2	7.6	3.0	1.2	2	0.8



### Marking system



- \* Lead materials: Tin-plate metal wire.
- Lead-free devices are available,
   the right logo is lead-free mark of wayon.



#### **Electrical Characteristics**

Part number	I <sub>H</sub>	Ι <sub>Τ</sub>	$T_{trip}$	$V_{max}$	I <sub>max</sub>	Pd <sub>typ</sub>	$R_{min}$	$R_{\text{max}}$
	(A)	(A)	(S)	(V)	(A)	(W)	( )	( )
LP33-800	8.00	16.00	18.8	33	40	4.00	0.005	0.02

I<sub>H</sub>=Hold current: maximum current at which the device will not trip at 25 still air.

I<sub>T</sub>=Trip current: minimum current at which the device will always trip at 25 still air.

V<sub>max</sub>=Maximum voltage device can withstand without damage at rated current.

I<sub>max</sub>=Maximum fault current device can withstand without damage at rated voltage.

Pd<sub>typ</sub>=Typical power dissipation: typical amount of power dissipated by the device when in state air environment.

T<sub>trip</sub>=Maximum time to trip(s) at 5\* I<sub>H</sub>.

## Thermal Derating Chart-I<sub>H</sub>(A)

Part number	Maximum ambient operating temperatures( )								
	-40	-20	0	25	40	50	60	70	85
LP33-800	11.60	10.60	9.35	8.00	6.79	6.36	5.64	5.07	4.36

#### **Package Information**

Bulk: 500pcs per bag.