**REV LETTER: E** PAGE NO: 1 OF 1 PART NUMBER:

## **Polymer PTC Devices**

R-line resettable fuses

#### Shanghai Wayon Thermo/Electro Materials Co.,Ltd.

4th Floor, No.201, New Jinqiao Road, Shanghai 201206, China Tel: 86-21-58995165 50320161 Fax: 86-21-50320266

Http://www.way-on.com

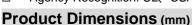


# **Features**

LP60-050

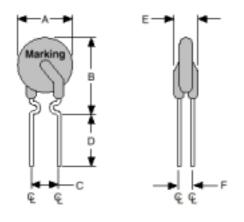
- Radial leaded devices
- Cured, flame retardant epoxy polymer insulating material meets UL94 V-0 requirements
- Agency Recognition: UL、CSA、TUV



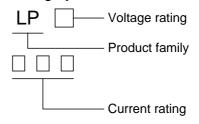


Part number	Α	В	С	D	E	F	Lead
	Max.	Max.	Тур.	Min.	Max.	Тур.	Size( )
LP60-050	7.9	13.7	5.1	7.6	3.1	1.1	0.6

E-mail: market@way-on.com



## Marking system



- \* Lead materials: Tin-plate metal wire.
- \* Lead-free devices are available, the right logo is lead-free mark of wayon.



### **Electrical Characteristics**

part number	I <sub>H</sub>	Ι <sub>Τ</sub>	$T_{trip}$	$V_{max}$	I <sub>max</sub>	Pd <sub>typ</sub>	$R_{min}$	$R_{\text{max}}$
	(A)	(A)	(S)	(V)	(A)	(W)	( )	( )
LP60-050	0.50	1.00	4.0	60	40	0.80	0.41	0.77

I<sub>H</sub>=Hold current: maximum current at which the device will not trip at 25

I<sub>T</sub>=Trip current: minimum current at which the device will always trip at 25 still air.

V<sub>max</sub>=Maximum voltage device can withstand without damage at rated current.

I<sub>max</sub>=Maximum fault current device can withstand without damage at rated voltage.

Pd<sub>typ</sub>=Typical power dissipation: typical amount of power dissipated by the device when in state air environment.

T<sub>trip</sub>=Maximum time to trip(s) at 5\* I<sub>H</sub>.

#### Thermal Derating Chart-I<sub>H</sub>(A)

Part number	Maximum ambient operating temperatures( )								
	-40	-20	0	25	40	50	60	70	85
LP60-050	0.83	0.74	0.63	0.50	0.41	0.36	0.30	0.25	0.18

#### Package Information

Bulk: 1000pcs per bag.

Tape & Reel: 3000pcs per reel.

