REV LETTER: E PAGE NO: 1 OF 1 PART NUMBER:

Polymer PTC Devices

Surface mount fuses

Shanghai Wayon Thermo/Electro Materials Co., Ltd.

4th Floor, No.201, New Jinqiao Road, Shanghai 201206, China Tel: 86-21-50320161 58995165 Fax: 86-21-50320266

Http://www.way-on.com



LP-MSM200

Features

- Small size of 1812
- Fast tripping resettable circuit protection
- Surface mount packaging for automated assembly
- Agency Recognition: UL, CSA, TUV П

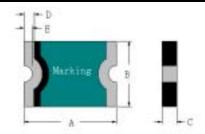





Product Dimensions (mm)

Dart number	Α	В	С	D	Е
Part number –	Max.	Max.	Max.	Max.	Min.
LP-MSM200	4.73	3.41	1.25	0.60	0.30

E-mail: market@way-on.com



Part Marking System



Current rating

Electrical Characteristics

Part number	l _Η	Ι _Τ	V_{max}	I _{max}	T_{trip}	0	Pd _{typ}	R_{min}	R _{1max}
	(A)	(A)	(V)	(A)	Current(A)	Time(S)	(W)	()	()
LP-MSM200	2.00	3.50	6	40	8.0	2.00	1.0	0.02	0.075

I_H=Hold current: maximum current at which the device will not trip at 25

I_T=Trip current: minimum current at which the device will always trip at 25

V_{max}=Maximum voltage device can withstand without damage at rated current.

I_{max}=Maximum fault current device can withstand without damage at rated voltage.

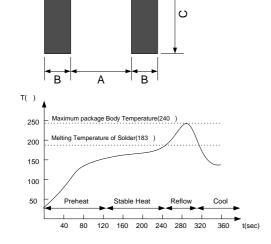
T_{trip}=Maximum time to trip(s) at assigned current.

Pd_{tvn}=Typical power dissipation: typical amount of power dissipated by the device when in state air environment.

R_{min}=Minimum device resistance at 25 prior to tripping.

R_{1max}=Maximum device resistance measured in the nontripped state 1 hour post reflow.

Solder Reflow Recommendations



Solder Pad Layouts

Part number -	Α	В	С
Fait iluilibei –	(mm)	(mm)	(mm)
LP-MSM200	3.45	1.78	3.15

- * Recommended reflow methods: IR, Vapor phase oven, hot air oven, wave solder.
- * Devices can be cleaned using standard industry methods and solvents.

Notes:

If reflow temperatures exceed the recommended profile, devices may not meet the performance requirements.

Package Information

Tape & Reel: 1000pcs per reel.