REV LETTER: E PAGE NO: 1 OF 1 PART NUMBER:

PTC Devices

Surface mount fuses

Polymer

Shanghai Wayon Thermo/Electro Materials Co.,Ltd.

4th Floor, No.201, New Jinqiao Road, Shanghai 201206, China Tel: 86-21-50320161 58995165 Fax: 86-21-50320266

E-mail: <u>market@way-on.com</u> *Http://www.way-on.com*



Features

LP-MSM260

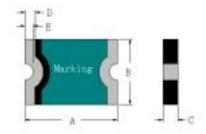
- □ Small size of 1812
- □ Fast tripping resettable circuit protection
- ☐ Surface mount packaging for automated assembly
- ☐ Agency Recognition: UL、CSA、TUV






Product Dimensions (mm)

Part number -	Α	В	С	D
Part number -	Max.	Max.	Max.	Max.
LP-MSM260	4.73	3.41	2.25	0.60



Part Marking System





Electrical Characteristics

Part number —	lμ	Ι _Τ	V_{max}	I _{max}	T _{trip}		Pd _{typ}	R_{min}	R _{1max}
	(A)	(A)	(V)	(A)	Current(A)	Time(S)	(W)	()	()
LP-MSM260	2.60	5.20	6	40	8.0	2.50	1.0	0.015	0.047

I_H=Hold current: maximum current at which the device will not trip at 25 still air.

I_T=Trip current: minimum current at which the device will always trip at 25 still air.

V_{max}=Maximum voltage device can withstand without damage at rated current.

I_{max}=Maximum fault current device can withstand without damage at rated voltage.

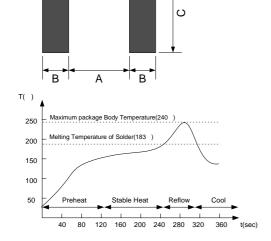
 T_{trip} =Maximum time to trip(s) at assigned current.

Pd_{typ}=Typical power dissipation: typical amount of power dissipated by the device when in state air environment.

R_{min}=Minimum device resistance at 25 prior to tripping.

 $R_{1\text{max}}\!\!=\!\!\text{Maximum}$ device resistance measured in the nontripped state 1 hour post reflow.

Solder Reflow Recommendations



Solder Pad Layouts

Part number -	Α	В	С
Part Hulliber	(mm)	(mm)	(mm)
LP-MSM260	3.45	1.78	3.15

- * Recommended reflow methods: IR, Vapor phase oven, hot air oven, wave solder.
- * Devices can be cleaned using standard industry methods and solvents.

Notes:

If reflow temperatures exceed the recommended profile, devices may not meet the performance requirements.

Package Information

Tape & Reel: 1000pcs per reel.