REV LETTER: E PAGE NO: 1 OF 1 PART NUMBER:

Polymer **PTC Devices**

Surface mount fuses

Shanghai Wayon Thermo/Electro Materials Co.,Ltd.

4th Floor, No.201, New Jingiao Road, Shanghai 201206, China Tel: 86-21- 50320161 58995165 Fax: 86-21-50320266 E-mail: market@way-on.com Http://www.way-on.com



LP-USM075

Features

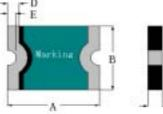
- Smaller size of 1210
- Fast tripping resettable circuit protection
- Surface mount packaging for automated assembly

Agency recognition: UL、CSA、TUV

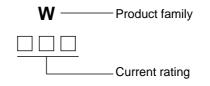


Product Dimensions (mm)

Part number —	Α	В	С	D	E
	Max	Max	Max	Max	Min.
LP-USM075	3.43	2.80	1.30	0.60	0.20
			Part Marking S	vetom	



rt Marking System



Electrical Characteristics

Dent number	I _H	Ι _Τ	V _{max}	I _{max}	T _{trip}	0	Pd _{typ}	R _{min}	R_{1max}
Part number (/	(A)	(A)	(V)	(A)	Current(A)	Time(S)	(W)	()	()
LP-USM075	0.75	1.50	6	40	8.0	0.10		0.13	0.40

I_H=Hold current: maximum current at which the device will not trip at 25 still air.

I_T=Trip current: minimum current at which the device will always trip at 25 still air.

V_{max}=Maximum voltage device can withstand without damage at rated current.

Imax=Maximum fault current device can withstand without damage at rated voltage.

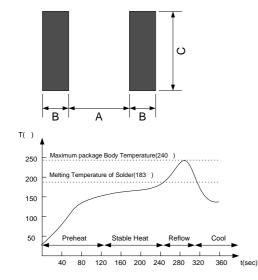
T_{trip}=Maximum time to trip(s) at assigned current.

Pdtvp=Typical power dissipation: typical amount of power dissipated by the device when in state air environment.

R_{min}=Minimum device resistance at 25 prior to tripping.

R_{1max}=Maximum device resistance measured in the nontripped state 1 hour post reflow.

Solder Reflow Recommendations



Solder Pad Layouts

Part number	Α	В	С
	(mm)	(mm)	(mm)
LP-USM075	2.00	1.00	2.50

* Recommended reflow methods: IR, Vapor phase oven, hot air oven, wave solder.

* Devices can be cleaned using standard industry methods and solvents.

Notes:

If reflow temperatures exceed the recommended profile, devices may not meet the performance requirements.

Package Information

Tape & Reel: 2000pcs per reel.